

CreditAccess Grameen Limited

(Formerly known as Grameen Koota Financial Services Pvt. Ltd.)

Regd. & Corporate Office

#49, 46th Cross, 8th Block, Jayanagar, Bengaluru-560070
Phone: 080-22637300 | Fax: 080-26643433
Email: info@creditaccessgrameen.com
Website: www.creditaccessgrameen.com
CIN: L51216KA1991PLC053425

October 01, 2020

BSE Limited

Phiroze Jeejeebhoy Towers Dalal Street Mumbai 400001 Scrip code: **541770**

•

National Stock Exchange of India Limited

The Exchange Plaza Bandra Kurla Complex Bandra (East) Mumbai 400051

Scrip code: CREDITACC

Dear Sir,

Subject: Intimation under Regulation 30 of the SEBI (Listing Obligations and Disclosure Requirements) Regulations, 2015 (the 'Listing Regulations').

Pursuant to Regulation 30 of the Listing Regulations read with SEBI Circular no. SEBI/HO/CFD/CMD1/CIR/P/2020/84 dated May 20, 2020, please find attached business update for the month of September 2020, for your reference.

The above information is also available on the Company's website i.e. www.creditaccessgrameen.com
Request you to kindly take the same on record.

For CreditAccess Grameen Limited

MATADA JAYAKUMAR MAHADEV PRAKASH Digitally signed by MATADA JAYAKUMAR MAHADEV PRAKASH Date: 2020.10.01 19:15:19 +05'30'

M.J Mahadev Prakash Head – Compliance, Legal & CS

Encl: As above

Our Financial Products







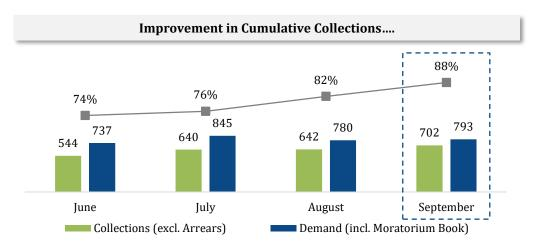


CreditAccess Grameen Limited

Business Update
September 2020

Encouraging Collections Trend (CAGL) - September 2020

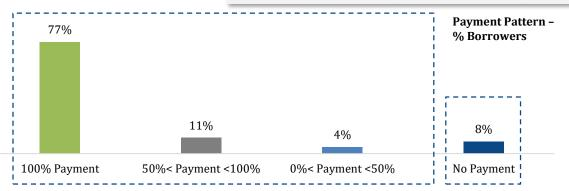




....Gaining Momentum Across Different States

CE %	June	July	August	September
Karnataka	78%	78%	86%	91%
Maharashtra	62%	65%	72%	80%
Tamil Nadu	75%	79%	86%	94%
Madhya Pradesh	81%	88%	88%	91%
Others	86%	87%	87%	92%
Total	74%	76%	82%	88%

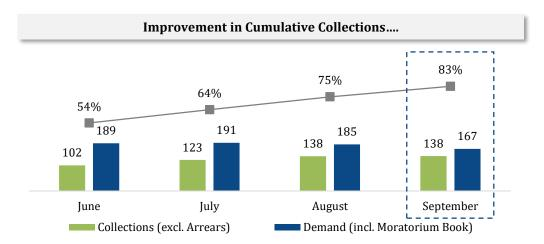
.....With an Increasing Proportion of Paying Customers



No Payment %	September
Karnataka	7%
Maharashtra	13%
Tamil Nadu	4%
Madhya Pradesh	8%
Others	6%
Total	8% (6% excl. Maharashtra)

Encouraging Collections Trend (MMFL) - September 2020

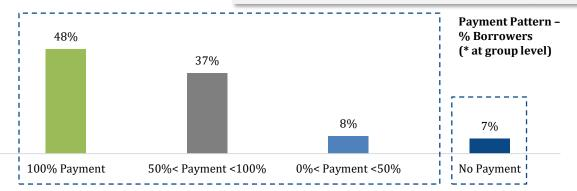




....Gaining Momentum Across Different States

CE %	June	July	August	September
Tamil Nadu	54%	66%	77%	83%
Maharashtra	45%	56%	72%	76%
Odisha	43%	43%	63%	81%
Bihar	66%	75%	71%	86%
Others	60%	68%	74%	85%
Total	54%	64%	75%	83%

.....With an Increasing Proportion of Paying Customers



No Payment %	September	
Tamil Nadu	7%	
Maharashtra	9%	
Odisha	10%	
Bihar	4%	
Others	6%	
Total		



For Further Queries:

Nilesh Dalvi Head – Investor Relations Contact No – 9819289131 Email ID – nilesh.dalvi@grameenkoota.org

